

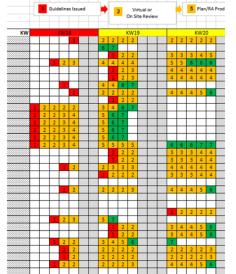
PRINCIPLES OF PEOPLE AND OPERATIONS RAMP-UP



Ensure a safe & confident return to work, across all areas business areas Support a controlled & measured ramp-up to ensure BAU as soon as possible Meet Gov't guidelines for employers, Benchmarking; VW Group, VW China Provide clear planning, instructions & communications Control system of onsite headcount / Colleague availability Identify people related risks & ensure effective mitigation in place

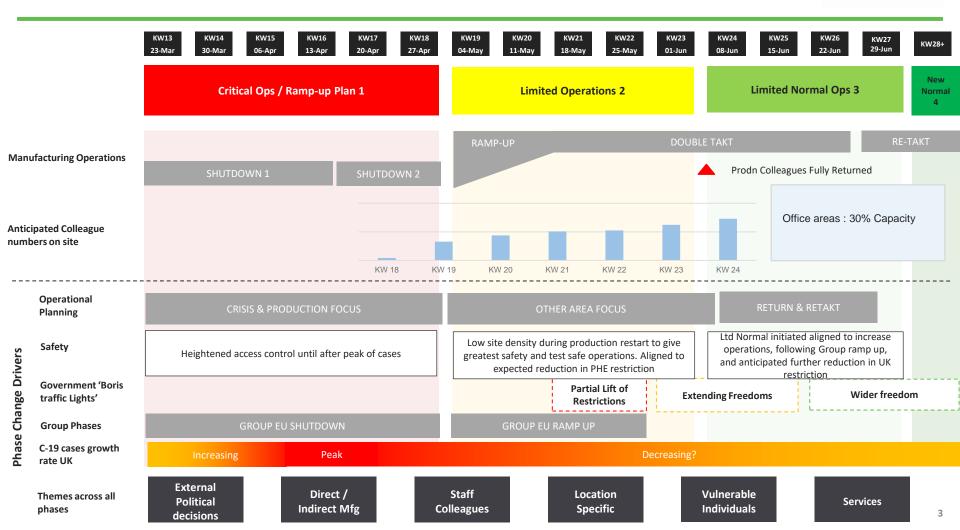


ECTION I: ASSESSORS SECTION			COVID17-1
SSESSMEN HASE I)	T TITLE: COVID-19	AREA SPECIFIC RISK A	SSESSMENT FOR RAMP-UP
entley Moto easures spe	ors to manage the risk	and protect the busines are based on current guid	entify all controls in place at s from COVID-19. The control lance from the UK government
III be fatalit	y. Worst case likeliho		ase severity, with no controls, wledge, will be almost certain.
		4.	
	1 Guidelines Issued	Virtual or On Site Review	Plan/RA Prod
KW	KW18	KW19	KW20
	1	2 2 2 2	2 2 2 2 2



A SAFE RESTART - RAMP-UP DEFINED INTO 4 PHASES





BENTLEY

THE COLLEAGUE'S FIRST DAY BACK - POSITIVE CHANGE



From car park to workplace





Car park



Mask & hand Social
sanitiser distancing
collected at entrance

Queuing



Welcome banners, awareness posters

Walkway



One way turnstiles & walkways

Doors



Foot door openers/contactless door releases

Showers



closed showers/ contactless swipe

Brew area



Marked and visualised social distancing

OFFICE RETURN LAYOUTS IMPLEMENTED INCLUDE REPURPOSED MEETING ROOMS









Conference Room converted into socially distanced office







ENTER OFFICE THROUGH
NORMAL DOOR
FOLLOW ONE WAY SIGNS
EXIT THROUGH EXP9F ROOM
MAINTAIN WITHIN TAPED
ZONES

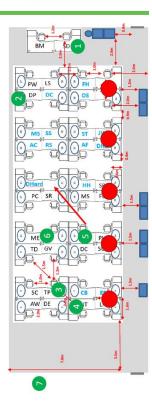


Project forum spacing and one way system









Desk Analysis

One way system 'Repurposing' Fire escape

AREA RETURN JOURNEY



Multichannel comms before leaving: Bentley App; Come Back Stronger; BESAFE video.



Manager contact colleague – explain safe restart process and explain return schedules.



Colleague reads welcome back guide.

A RETURN TO THE WORKPLACE COLLEAGUE GUIDE

BeSafe

to the workplace throughout and following factory shutdown.

our number one priority.

This information can be used to assist

Restart 'teams' briefing from manager to team to include site and office specific information.



Travel to Site

Arrive on site – mask and sanitiser collection.



Banners and posters around site and at entry points.



First day confirmation briefing / check in with manager or BESAFE champion on site.







"Reminds me of what to-do on an ongoing basis"

Detailed Manager Guide



