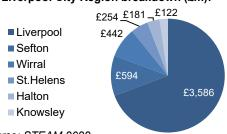


LCR Overall Tourism Value £5.18bn

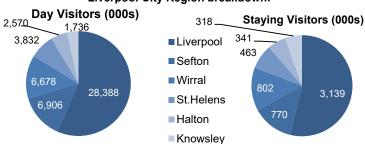
Liverpool City Region breakdown (£m):



Source: STEAM 2022

LCR Overall Number of Visitors (Volume) 55.94m

Liverpool City Region breakdown:



In 2022 Liverpool was the 5th most visited city in the UK for international visitors and 4th in England for domestic visitors for 2019 (latest data available)

Top Towns by Overseas Visitors			
Town/City	Visits (000s)		
London	16,118		
Edinburgh	1,796		
Manchester	1,230		
Birmingham	803		
Liverpool	680		
Glasgow	618		
Bristol	455		
Source: IPS 2022			

Top Towns by GB Visitors		
Town/City	Visits (000s)	
London	12,050	
Manchester	2,669	
Birmingham	2,459	
Liverpool	1,672	
Bristol	1,512	
Leeds	1,504	
York	1,424	
Source: GBTS 2019		

Visit England Visit Britain

Business Trips by overseas and GB Visitors.

Top Towns by Overseas Visitors		
Town/City	Visits (000s)	
London	1,141	
Manchester	148	
Liverpool	124	
Glasgow	52	
Edinburgh	52	
Oxford	35	
Birmingham	34	
Source: IPS 2022 Visit Britain		

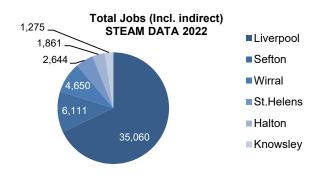
Top Towns by GB Visitors		
Town/City	Visits (000s)	
London	3,217	
Birmingham	823	
Manchester	670	
Bristol	318	
Leeds	294	
Liverpool	255	
Newcastle	248	
Source: GBTS 20 /isit England	19	

*Please note the 2022 GBTS data hasn't been released as of yet

Visitor Economy Employment

Liverpool City Region	All Employment		
Accommodation	4,443		
Food and drink	13,196		
Recreation	4,897		
Shopping	14,868		
Transport	2,326		
Direct Employment	39,729		
Indirect Employment	11,876		
TOTAL	51,605		

Source: STEAM 2022



Hotel Supply Source: Tourist Board Records

Location	2022	
	Hotels	Rooms
Liverpool	82	8,705
Knowsley	6	378
Halton	7	548
Wirral	17 791	
Sefton	23	1,249
St. Helens	9 697	
Total LCR	144	12,368

Source: STR GLOBAL, LTD. REPUBLICATION OR OTHER RE-USE OF THIS DATA WITHOUT THE EXPRESS WRITTEN PERMISSION OF STR GLOBAL IS STRICTLY PROHIBITED

LCR	2018	2019	2020	2021	2022
Occupancy %	81.4%	78.4%	38.3%	55.2%	74.3%
ADR	£71.24	£70.42	£54.09	£64.64	£80.35
REVPAR	£58.20	£55.40	£21.63	£38.92	£60.23
Rooms sold	3,526,458	3,396,044	1,652,349	2,303,736	3,105,497

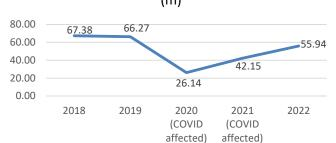


STEAM Trend Analysis for the last five years

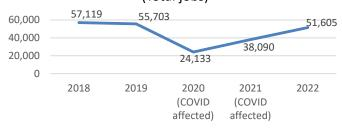
LCR Overall Tourism Value (£bn)



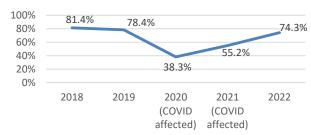
LCR Overall Number of Visitors (Volume) (m)



LCR Visitor Economy employment (Total jobs)



LCR Hotel Occupancy



Liverpool City Region Events & Attractions Top events Attendance 2022

Top events Attendar

Top Free Events

- Liverpool River of Light 150,000
- Red Ball project 125,000
- Southport Food & Drink 35,000
- Visible Viral 21,130
- Chinese New Year (Liverpool) 20,000

Top Paid Attractions

- Grand National 139,209
- Liverpool International Music Festival 85,000
- Creamfields 70,000
- Southport Flower Show 50,000
- Southport Air Show 32,000

Source: Annual Visitor Attractions Survey

Top Attractions Attendance 2022

Top Free Attractions

- World Museum 669,694
- Museum of Liverpool 606,926
- Maritime Museum 520,328
- Liverpool Cathedral 502,501
- Tate Liverpool 405,488

Top Paid Attractions

- Knowsley Safari Park 553,272
- Echo Arena 533,000
- Mersey Ferries 370,699
- Philharmonic Hall 301,578
- Beatles Story 191,282

